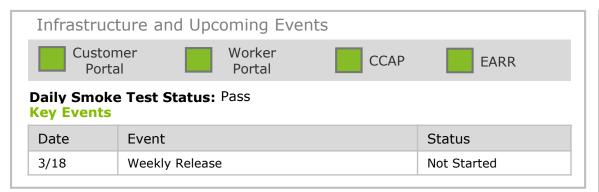
Production Daily Health Report

Wednesday March 15th, 2017 (10:00 AM EDT)



— Notices QC————					
Notice	Status	Transferred	QC Passed	QC Pending	Held
DHS1605 -Benefit Decision Notice	Passed	Pending	0	143	0
DHS3503-Additional Documentation Required	Passed	Pending	0	25	0

Batches -

Executed	Failed		Passed	Held / Not Scheduled*
183	0		183	136
	-		_	
Batch Name	Status	Impact		
Benefit Issuance	Passed			
Mass Update	Passed			
Self Service Portal	Passed			
Reports	Passed			
Support Functions	Passed			
Notices	Passed			
EDM	Passed			

Interfaces

Critical Trading Partner	Transfer Status	QC Status	Impact
MMIS	Passed	Passed	
FIS (EBT)	Passed	Passed	
Child Support	Passed	Passed	
SSA	Passed	Passed	
Bank of America	N/A	N/A	
Santander	N/A	N/A	
Welligent	N/A	N/A	
Carriers & NFP	Passed	Passed	
DCYF	Passed	Passed	

^{*}This includes jobs that are monthly that have not hit their execution date as well as jobs that have known issues.

RIBridges Top Issues Impacting Cases

Wednesday March 15th, 2017 (10:00 AM EDT)

Current Week	Previous Week	
0	P1 Incidents	0
0	P2 incidents	0
896	P3 incidents	971
 42	P4 incidents	43

P1 and P2 Issue Summary

Priority Issue Root cause Resolution

System Application Statistics

Below provides the applications that have been submitted into the system from September 12th to March 14th

Start of the Day

1,810
Scanned/Indexed

4

25,143

Processed*

+

58,573

Completed**

85,526

Total***

Daily Net Change

0

Scanned/Indexed

Processed

15

Completed

21

Total

End of the Day

1,810

Scanned/Indexed

25,149

Processed

58,588

Completed

85,547

Total

3

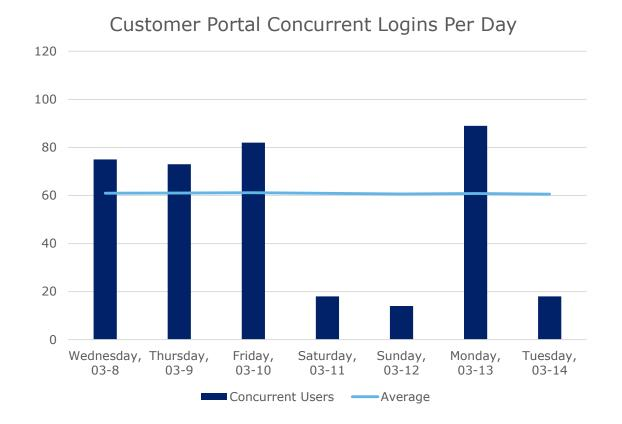
^{*} Processed applications have gone through the application registration process, but eligibility has not been run.

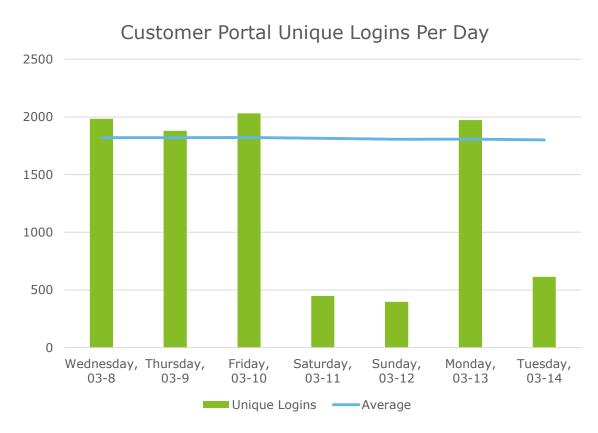
^{**} Completed applications have been processed and have had eligibility run.

^{***} Total is the total number of applications present in the system

RIBridges Technical Metrics – Customer Portal

Wednesday March 15th, 2017 (10:00 AM EDT)

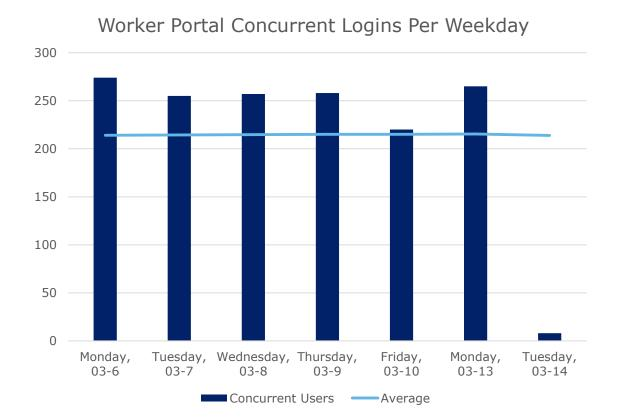




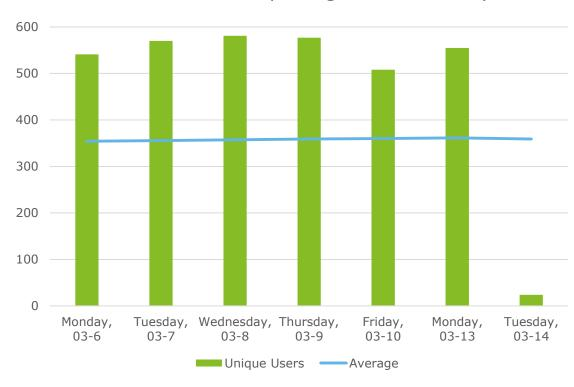
^{*}Concurrent is over five minutes

RIBridges Technical Metrics – Worker Portal

Wednesday March 15th, 2017 (10:00 AM EDT)



Worker Portal Unique Logins Per Weekday



^{*} Concurrent is over five minutes

^{**} Exact number of concurrent logins with no exclusions

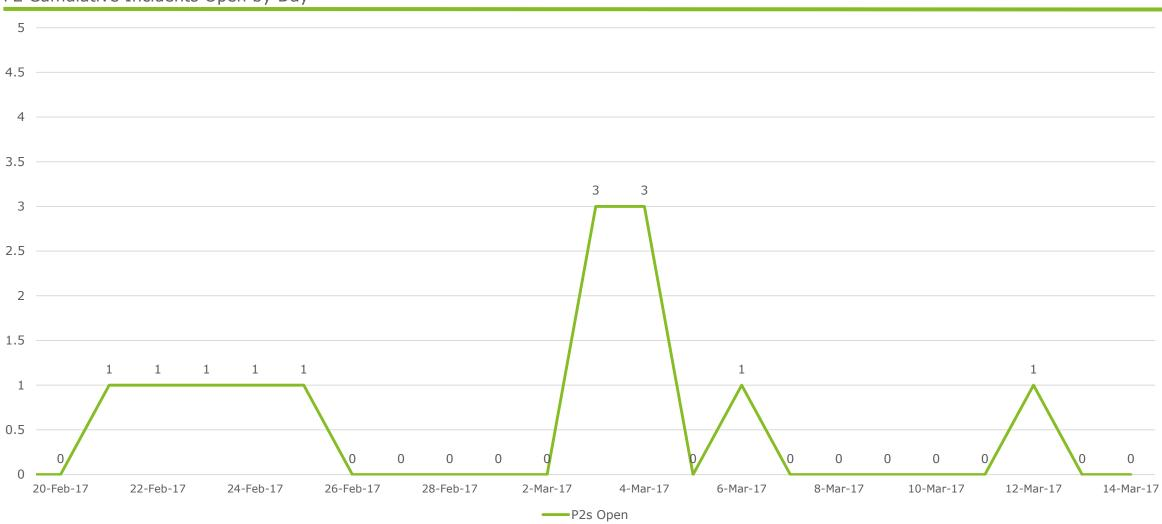
^{*} Excludes Deloitte and contractor logins prior to 11/30.

^{**} Deloitte and contractor logins included 11/30 and on

RIBridges Technical Metrics – P2 Incident Report

Wednesday March 15th, 2017 (10:00 AM EDT)

P2 Cumulative Incidents Open by Day



RIBridges Technical Metrics – Agency Priority 3 Incidents (P3 Blockers)

Wednesday March 15th, 2017 (10:00 AM EDT)

Total Priority 3 Blocker Incidents Open by Day

